

**DH-29** 



## **HAND SINKS** DH-29, DH-30 (Including Low-Lead Faucet)

PROJECT#:_	
ITEM#	
MODEL#	

### **Low Cost Solutions for Back Room Operations:**

- **Supermarkets**
- **Convenience Stores**
- **♦** Hospitals
- **Factories**

#### Features:

- Constructed from Heavy Gauge Type 304 Series **Stainless Steel**
- Available through the Amtekco Quick Ship **Program**
- All Sinks are N.S.F. Listed
- Multiple Designs for Multiple Applications

#### **Mechanical Specifications:**

- Meets "Low Lead" or "Lead-Free" Faucet **Specifications**
- ◆ DH-29 Sink Bowl is 9" x 9" x 4-1/2"
- ◆ DH-30 Sink Bowl is 20" x 16" x 5-1/2"
- ◆ Crumb Cup Drain 1-1/2" NPS
- ♦ Faucets 1/2" NPS

MODEL#	SHIPPING
MODEL#	WEIGHT
DH-29	10 lbs.
DH-30	20 lbs.

All Models Can Be Shipped U.P.S.

Amtekco offers a full line of standard hand washing sinks to satisfy every requirement and the most rigorous local sanitation requirements. These superior products feature type 304 stainless steel throughout for long life, ease in cleaning and low maintenance. Rugged, heavy gauge, die stamped and welded construction provides for rigid wall mounting for years of trouble free use. All faucets are N.S.F. listed.

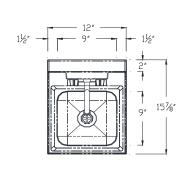
#### Models are in stock for immediate shipments

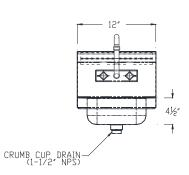


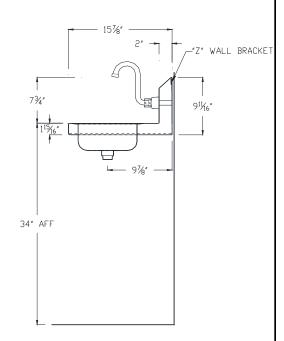


# HAND SINKS DH-29, DH-30

(Including Low-Lead Faucet)





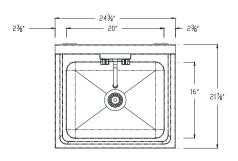


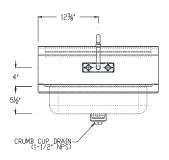
#### Accessories:

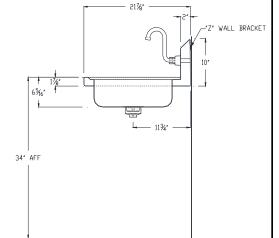
- ◆ Low Lead Faucet—#KHS15-4000 w/ Gooseneck Spout (1/2" NPS)
- ♦ Crumb Cup Drain (1-1/2" NPS)
- ♦ Wall Mounting Bracket

## DH-29









#### Accessories:

- ◆ Low Lead Faucet—#KHS15-4000 w/ Gooseneck Spout (1/2" NPS)
- ♦ Crumb Cup Drain (1-1/2" NPS)
- ♦ Wall Mounting Bracket

**DH-30** 

